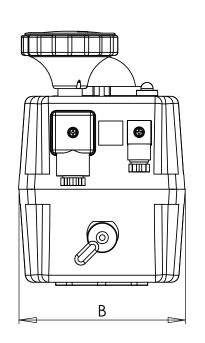
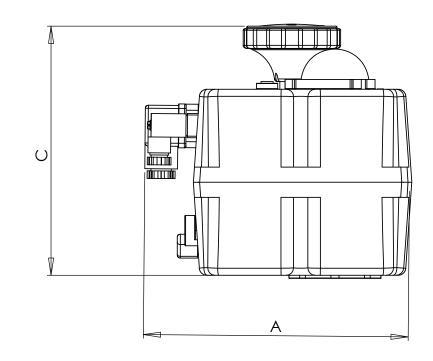


| MODEL  | MAX<br>TORQUE IN/LBS<br>BREAK / RUN | VOLTAGE                      | А     | В     | С      | D     | STAR DRIVE /DEEP | MOUNTING    | ENCLOSURE | DUTY<br>CYCLE | SPEED 90° | WEIGHT<br>LBS |
|--------|-------------------------------------|------------------------------|-------|-------|--------|-------|------------------|-------------|-----------|---------------|-----------|---------------|
| AJE2S  | 221 / 177                           |                              | 7.13" | 4.34" | 6.65"  | 2.01" | .551 (14mm)/.63  | FO3,F04,F05 | IP67      | 75%           | 10 SEC    | 4.0           |
| AJE3S  | 359 /309                            | 04 125 VDC                   | 7.13" | 4.34" | 6.65"  | 2.01" | .551 (14mm)/.63  | F03,F04,F05 | IP67      | 75%           | 10 SEC    | 4.2           |
| AJE5S  | 530 / 486                           | 24 - 135 VDC<br>24 - 240 VAC | 7.13" | 4.34" | 7.72"  | 2.01" | .669 (17mm)/.70  | F05,F07     | IP67      | 75%           | 14 SEC    | 5.3           |
| AJE7S  | 796 / 752                           | 50/60 HZ                     | 7.13" | 4.34" | 7.72"  | 2.01" |                  | 30 SEC      | 6.6       |               |           |               |
| AJE15S | 1504 / 1239                         | 00,00112                     | 9.26" | 8.43" | 10.00" | 4.22" | .866 (22mm)/.94  | F07,F10     | IP67      | 75%           | 34 SEC    | 11.5          |
| AJE30S | 3097 / 2655                         |                              | 9.26" | 8.43" | 10.00" | 4.22" | .866 (22mm)/.94  | F07,F10     | IP67      | 75%           | 58 SEC    | 11.5          |
|        |                                     |                              |       |       |        |       |                  |             |           |               | _         |               |

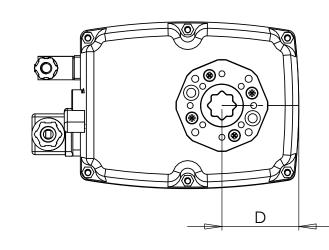




## **OPTIONS:**

BATTERY OPERATED FAIL SAFE ADD SUFFIX 00D FOR FAIL OPEN 00F FOR FAIL CLOSE

MODULATING CONTROLS (4-20mA, 0-10V, 1-10V) ADD SUFFIX 550



## **MOUNTING PATTERNS**

| FO  | BCD   | THREAD |  |
|-----|-------|--------|--|
| F03 | 1.417 | M5     |  |
| FO4 | 1.654 | M5     |  |
| F05 | 1.969 | M6     |  |
| F07 | 2.750 | M8     |  |
| F10 | 4.010 | M10    |  |

TEMPERATURE: -4°F +158°F

HOUSING: POLYAMIDE OUTPUT SHAFT: STAINLESS STEEL FASTENERS: STAINLESS STEEL

MANUAL OVERRIDE: DECLUTCHING COMPARTMENT HEATER: STANDARD END OF TRAVEL SIGNAL: DRY CONTACT

## UNCONTROLLED DRAWING

THIS PRINT IS THE PROPERTY
OF DYNAQUIP CONTROLS AND
SHALL NOT BE COPIED,
REPRODUCED,LOANED,
OR DISPOSED OF DIRECTLY
OR INDIRECTLY, NOR USED
FOR ANY PURPOSE OTHER THAN
THAT FOR WHICH IT IS
SPECIFICALLY FURNISHED
EXCEPT BY WRITTEN
PERMISSION OF
DYNAQUIP CONTROLS.

NO. **AJE SERIES** 

FILE NO. SUB395

## **ELECTRIC ACTUATOR**

MJP 08-17-20 MJP 05-08-17 MJP 05-08-17 DATE 05-08-17

